Public Document Pack



NOTICE OF MEETING

Meeting Economy, Transport and Environment Select Committee

Date and Time Tuesday, 5th June, 2018 at 10.00 am

Place Mitchell Room, Elizabeth II Court South, The Castle, Winchester

Enquiries to members.services@hants.gov.uk

John Coughlan CBE Chief Executive The Castle, Winchester SO23 8UJ

FILMING AND BROADCAST NOTIFICATION

This meeting may be recorded and broadcast live on the County Council's website. The meeting may also be recorded and broadcast by the press and members of the public – please see the Filming Protocol available on the County Council's website.

AGENDA

1. APOLOGIES FOR ABSENCE

To receive any apologies for absence.

2. DECLARATIONS OF INTEREST

All Members who believe they have a Disclosable Pecuniary Interest in any matter to be considered at the meeting must declare that interest and, having regard to the circumstances described in Part 3 Paragraph 1.5 of the County Council's Members' Code of Conduct, leave the meeting while the matter is discussed, save for exercising any right to speak in accordance with Paragraph 1.6 of the Code. Furthermore all Members with a Non-Pecuniary interest in a matter being considered at the meeting should consider whether such interest should be declared, and having regard to Part 5, Paragraph 2 of the Code, consider whether it is appropriate to leave the meeting while the matter is discussed, save for exercising any right to speak in accordance with the Code.

3. MINUTES OF PREVIOUS MEETING (Pages 3 - 8)

To confirm the minutes of the previous meeting

4. **DEPUTATIONS**

To receive any deputations notified under Standing Order 12.

5. CHAIRMAN'S ANNOUNCEMENTS

To receive any announcements the Chairman may wish to make.

6. **REVIEW OF RESIDENTIAL 20 PILOT PROGRAMME** (Pages 9 - 50)

For the Select Committee to pre-scrutinise a report regarding a review of the residential 20mph speed limit pilot programme. The report is due to be considered by the Executive Member for Environment & Transport at his Decision Day at 2pm on 5 June 2018.

7. **HIGHWAYS PERMIT SCHEME** (Pages 51 - 62)

For the Select Committee to pre-scrutinise a report regarding a proposed permit scheme for works on the Highway. The report is due to be considered by the Executive Member for Environment & Transport at his Decision Day at 2:00pm on 5 June 2018.

8. FLY TIPPING UPDATE

To receive a presentation providing an update on work to tackle fly tipping since the approval of the Fly Tipping Strategy in March 2017.

9. WORK PROGRAMME (Pages 63 - 68)

To consider the work programme of topics to be considered by this Select Committee in future.

ABOUT THIS AGENDA:

On request, this agenda can be provided in alternative versions (such as large print, Braille or audio) and in alternative languages.

ABOUT THIS MEETING:

The press and public are welcome to attend the public sessions of the meeting. If you have any particular requirements, for example if you require wheelchair access, please contact members.services@hants.gov.uk for assistance.

County Councillors attending as appointed members of this Committee or by virtue of Standing Order 18.5; or with the concurrence of the Chairman in connection with their duties as members of the Council or as a local County Councillor qualify for travelling expenses.

Agenda Item 3

AT A MEETING of the Economy, Transport and Environment Select Committee of HAMPSHIRE COUNTY COUNCIL held at The Castle, Winchester on Tuesday, 24th April, 2018

Chairman: p Councillor Floss Mitchell

Vice Chairman: p Councillor Charles Choudhary

p Councillor John Bennison	p Councillor Stephen Philpott
p Councillor Roland Dibbs	p Councillor David Simpson
p Councillor Edward Heron	p Councillor Michael Thierry
p Councillor Gary Hughes	p Councillor Martin Tod
p Councillor Rupert Kyrle	p Councillor Michael White
p Councillor Derek Mellor	p Councillor Bill Withers Lt Col (Retd)

Also present with the agreement of the Chairman: Councillor Rob Humby, Executive Member for Environment and Transport

37. APOLOGIES FOR ABSENCE

All Members were present and no apologies were noted.

38. **DECLARATIONS OF INTEREST**

Members were mindful that where they believed they had a Disclosable Pecuniary Interest in any matter considered at the meeting they must declare that interest at the time of the relevant debate and, having regard to the circumstances described in Part 3, Paragraph 1.5 of the County Council's Members' Code of Conduct, leave the meeting while the matter was discussed, save for exercising any right to speak in accordance with Paragraph 1.6 of the Code. Furthermore Members were mindful that where they believed they had a Non-Pecuniary interest in a matter being considered at the meeting they considered whether such interest should be declared, and having regard to Part 5, Paragraph 2 of the Code, considered whether it was appropriate to leave the meeting whilst the matter was discussed, save for exercising any right to speak in accordance with the Code.

39. MINUTES OF PREVIOUS MEETING

The minutes of the last meeting were reviewed and agreed.

<u>Matters Arising:</u> Under Minute 32 Chairman's Announcements, regarding the 20mph pilots item the Chairman provided a further update that this item was now due to be considered at the June Select Committee meeting.

40. **DEPUTATIONS**

No deputations were received.

41. CHAIRMAN'S ANNOUNCEMENTS

The Chairman announced that she would be standing down from Chairing the Select Committee due to an increase in her workload in her job. The Executive Member for Environment and Transport thanked her for her time Chairing the Committee which was echoed by Committee Members.

Waste Management Infrastructure Visits:

The Chairman noted that in March a briefing was held for Members of the Select Committee about Waste management, at which Members had expressed interest in going to see some of the waste infrastructure in Hampshire. She reported that as part of the Project Integra partnership, a series of dates for Officers and Members to visit key sites had been arranged. Details of the dates of the visits and who to contact to attend one would be circulated by email.

42. GOVERNMENT 25 YEAR ENVIRONMENT PLAN

The Select Committee received a presentation and briefing note on behalf of the Director of Economy Transport & Environment, regarding the Government 25 Year Environment Plan, setting out the governments position in relation to protection and enhancement of the natural environment (see Item 6 in the Minute Book).

Members asked questions for clarification and further detail. It was noted that a national consultation on a potential bottle deposit scheme was due to be launched. The County Council would be following this closely, as this could impact on the Council's income from recyclable materials if plastic glass and aluminium drinks containers were diverted from household waste recycling to deposit schemes.

The Environment Plan was high level, and more detail was expected on some of the areas later in the year. The County Council would consider the impact when further information was available. It was discussed that partnership working was key on environmental issues as a number of different organisations were involved.

RESOLVED:

That the Select Committee note the information provided regarding the 25 Year Environment Plan.

The Select Committee request an annual update on progress against the Plan be added to their work programme.

43. AIR QUALITY IN HAMPSHIRE

The Select Committee received a report on behalf of the Director of Economy Transport & Environment, regarding Air Quality in Hampshire (see Item 7 in the Minute Book). The report was due to be considered by the Executive Member for Environment and Transport at his decision day later that day.

Members heard that the County Council was required to take action in response to a Ministerial Direction regarding tackling roadside nitrogen dioxide concentrations at particular locations in Hampshire that exceed EU legal limits. The timescales for submitting a business case setting out costed options to reduce the impact in those areas were challenging (by 31 December 2018).

It was discussed that various measures were being considered, and the likely approach would be a combination of factors. It was noted that air quality was a broad topic with public health implications, and a report on the wider issues would be taken to Cabinet in due course.

RECOMMENDED:

That the Economy, Transport and Environment Select Committee support the recommendations being proposed to the Executive Member for Environment and Transport in section 1 of the report.

44. ROAD SAFETY TASK & FINISH GROUP OUTCOMES

The Select Committee received a report on behalf of the Task & Finish Group that had been reviewing Road Safety (see Item 8 in the Minute Book). Cllr Choudhary who had Chaired the group provided a summary of the work the group had undertaken to arrive at the recommendations being presented for endorsement by the full Committee. Committee Members were supportive of the proposals and the Chairman gave thanks to the Members and Officers who took part in the Working Group for their work.

RECOMMENDED:

The Economy Transport & Environment Select Committee supports the following recommendations to the Executive Member for Environment & Transport:

- a) All County Councillors be provided with a list of schools & colleges within their divisions that do not currently participate with the various free Road Safety Education programmes and initiatives run by Hampshire County Council, and be encouraged to speak to the schools to encourage take up.
- b) County Councillors be asked to help raise awareness and understanding of the 60+ Driver Skills Scheme provided by the County Council, and as part of this Members be offered the opportunity to see first hand what the appraisals are like.
- c) Development and use of a targeted road safety poster programme, to supplement engineering based safety measures aimed at promoting cycle safety on pedal-powered two wheeler high risk routes with stubborn casualty problems.
- d) Continuation of the policy of casualty reduction spend being evidence based, recognising the role and linkage of each of the three Es (Engineering, Enforcement, Education).

- e) In a year's time to task officers to liaise with the Police to consider any developments in the use of dash cam footage to support Road Safety work.
- f) HCC Road Safety team to invite Members to 'Safe Drive Stay Alive' road safety education sessions and to help promote 6th Form and College take up.

The Economy Transport & Environment Select Committee supports the following recommendations to Hampshire Constabulary:

- a) As part of an upcoming review of Speedwatch, that Hampshire Constabulary consider the option to enable Community Speedwatch in Hampshire to cover 40mph speed limits (to match the approach used in the Thames Valley area).
- b) As part of the upcoming review of Speedwatch, that the constabulary consider agreeing thresholds with Community Speedwatch schemes for action to be taken (e.g. at what level above the speed limit incidents should be reported).
- c) That Safer Neighbourhood teams continue to work with communities to respond to residents concerns, and explain to their communities how they prioritise their efforts. (e.g. based on threat risk and harm)
- d) Hampshire Constabulary continue to work with Hampshire County Council regarding locations to invest in upgrading cameras and other enforcement activity.

45. **WORK PROGRAMME**

The Chairman presented the updated Work Programme for the Select Committee (see Item 9 in the Minute Book).

Cllr Simpson requested that the Waste topic include consideration of the role of Project Integra. The Director of Economy Transport & Environment reported that a 'Waste Symposium' was planned to take place in June, and further information would be shared with the Select Committee about that in due course.

Cllr Kyrle requested that an update on overarching air quality issues remain on the work programme.

Cllr Heron suggested a verbal update to the June meeting providing an update on the work taking place on fly tipping.

RESOLVED:

The Work Programme be agreed, subject to any amendments made at this meeting.

Chairman,		

HAMPSHIRE COUNTY COUNCIL

Report

Committee:	Economy, Transport & Environment Select Committee		
Date:	5 June 2018		
Title:	Review of Residential 20 Pilot Programme		
Report From:	Director of Economy, Transport and Environment		

Contact name: Martin Wiltshire

Tel: 01962 832223 Email: martin.wiltshire@hants.gov.uk

1. Purpose of Report

1.1. For the Economy, Transport & Environment Select Committee to pre-scrutinise the consideration of the outcomes and effectiveness of a programme of fourteen Residential 20 mph Speed Limit Pilot Schemes introduced since 2012 in a mix of urban residential and rural village centre areas throughout the County (see report attached due to be considered at the decision day of the Executive Member for Environment and Transport at 2.00pm on Tuesday 5 June 2018).

2. Recommendation

That the Economy, Transport and Environment Select Committee:

2.1. Either:

Support the recommendations being proposed to the Executive Member for Environment and Transport in section 1 (page 1) of the attached report.

Or:

Agree any alternative recommendations to the Executive Member for Environment and Transport, with regards to the proposals set out in the attached report.



HAMPSHIRE COUNTY COUNCIL

Decision Report

Decision Maker:	Executive Member for Environment and Transport		
Date:	5 June 2018		
Title:	Review of Residential 20 Pilot Programme		
Report From:	Director of Economy, Transport and Environment		

Contact name: Martin Wiltshire

Tel: 01962 832223 Email: martin.wiltshire@hants.gov.uk

1. Recommendations

- 1.1. That the Executive Member for Environment and Transport notes the evaluation of recent Residential 20mph Speed Limit Pilots and agrees that no further such schemes will be implemented, but that the existing schemes will be retained.
- 1.2. That any future speed limit schemes will be prioritised in accordance with the Traffic Management policy approved in 2016, and thereby limited to locations where injury accidents attributed to speed are identified, with proposals assessed in accordance with current policy and Department for Transport guidance on setting speed limits.

2. Executive Summary

- 2.1. The County Council has been trialling Residential 20mph Speed Limits in a total of 14 locations across the County for varying periods of time since 2012, and has recently concluded an extensive review of their performance in managing average speeds and addressing safety concerns. The schemes in question were selected in consultation with members of the County Council and the community after initial testing against a set of agreed criteria. The decision to start the pilot schemes was taken before the current Traffic Management Policy of 2016 came into being, which requires all future Traffic Management schemes to be led by safety and casualty reduction interventions.
- 2.2. The purpose of this paper is to report on the outcomes and effectiveness of this programme of 14 Residential 20 mph Speed Limit Pilots, which were introduced in a mix of urban residential and rural village centre areas throughout the county.
- 2.3. The pilot programme was developed in response to requests for 20 mph restrictions received from residents concerned with excessive traffic speed. Evaluating the pilot 20 mph speed limits enabled their effectiveness in different locations, with varying traffic conditions, to be assessed.

- 2.4. A technical review of the pilots has focused on the analysis and comparison of speed data recorded before and after the 20 mph pilot speed limits were introduced. The proportion of motorists driving above and below 20 mph has also been analysed to establish the level of compliance. Additionally the before and after injury accident record within each pilot area has been evaluated.
- 2.5. The review also describes the outcomes of the evaluation process carried out with the residents of the original nine Hampshire County Council led urban pilot schemes post implementation. The relevant Parish Councils for the three rural schemes were also asked to share their views as part of the evaluation exercise. This has generated insight, which has helped assess the effectiveness of the 20 mph speed limit pilot schemes by comparing responses to questions asked in 2012 with responses to those same questions posed in the 2017 engagement, to explore any changes of opinion.
- 2.6. The key findings of the review were as follows:
 - Four pilot schemes have demonstrated compliance with the 20 mph speed limits, but these have merely served to formalise existing low speed environments with very marginal speed reductions having been achieved.
 - Reductions elsewhere have been modest and in some cases average speeds have even increased.
 - The only pilot schemes that have seen average speeds below the new speed limit were in areas where averages were already under 20mph.
 - In terms of accident and injury data, the impact of the pilot schemes upon road safety is projected to be neutral and there is no evidence of enhanced road safety benefits compared with that observed for the entire road network maintained by the County Council.
 - Hampshire Constabulary will not routinely enforce 20 mph speed limits as a matter of course, except where there is evidence to support that a road or a given location presents a heightened risk, which would in any case be consistent with the County Council's Traffic Management policy since 2016, which requires the prioritising of safety and casualty reduction initiatives over all other interventions.
 - The pilots received some positive feedback from residents, the majority of whom observed that their own driving behaviour became more compliant as a result of the pilots, and one third noticed a decrease in speeds in their area. However, the majority of residents felt that motorists continue to exceed the speed limit and the pilots do not appear to have "won round" residents who were initially opposed to their introduction.
 - Residents who responded to the survey felt that better enforcement and a more targeted approach to applying 20 mph speed limits would improve their effectiveness.
- 2.7. Although the pilot 20 mph speed limits have not reduced speeds in every location, the review does not recommend modifying or removing those less successful pilot 20mph speed limits at this time. To do so would incur further cost that would not be expected to benefit local communities, who continue to

broadly support a lower speed limit in their area despite the limited impact on drivers' speeds.

3. Contextual information

- 3.1. The Residential 20 Pilot Programme was originally developed in response to requests for 20 mph restrictions received from residents concerned with excessive traffic speed. Many requests pointed to safety concerns but others also mentioned issues such as a general feeling of threat and intimidation caused by traffic speed on local residential roads.
- 3.2. Department for Transport (DfT) relaxations to the signing requirements associated with 20 mph speed limits enabled the County Council to implement 20 mph speed restrictions using only terminal signs and roundel road markings.
- 3.3. 20 mph speed limits in general have no physical traffic calming measures relying on drivers respecting the speed limit. 20mph limits are most appropriate for roads where average speeds are already low, and national guidance suggests below 24mph. Research by Transport Research Laboratory (TRL) (Mackie, 1998) shows that on average only a 1 mph reduction in speed would be achieved through "signed only limits". Implementing a speed limit that does not reflect the existing behaviour of the majority of motorists will result in more drivers exceeding the posted limit.
- 3.4. The purpose of the pilot programme was to evaluate the effectiveness of 20 mph speed limits in terms of vehicle speeds and local support/opinion. The original project began in 2012 and consisted of nine urban residential areas selected through evaluation of areas put forward by county councillors. Members were asked to suggest areas that met basic criteria such as being a defined residential area, and clear evidence of local support. The scheme was extended in 2014 to include three rural villages. The processes involved in the delivery of the schemes on the programme were lengthy, requiring individual Traffic Orders for each site as well as extensive resident, county councillor, and parish council engagement.
- 3.5. The nine original sites are:
 - Wallington (Fareham);
 - Cherbourg Road and surrounding roads (Eastleigh);
 - Stanmore (Winchester):
 - Medstead (East Hants);
 - Hythe (New Forest);
 - Floral Way in Andover (Test Valley);
 - Whitchurch (Basingstoke);
 - Farnborough Old Town (Rushmoor); and
 - Fleet-Clarence Road/Connaught Road/Albert Street/Albany Road (Hart).
- 3.6. In addition Winchester City Council funded and implemented two additional 20 mph speed limits applying the same scheme principles:
 - Winnall (Winchester); and
 - Highcliffe (Winchester).

- 3.7. The three rural village sites are
 - Chilbolton (Test Valley);
 - Dummer (Basingstoke); and
 - Micheldever (Winchester).
- 3.8. The 20 mph speed limit in Micheldever was the last of the three rural schemes to be implemented in April 2017 following lengthy discussions to agree the extents of the proposed limit.

4. Methodology and evaluation approach of Technical Review

- 4.1. Within each pilot scheme, before and after traffic speed surveys were conducted in a number of locations. The surveys recorded the mean speed of traffic at various points, which were then combined to provide an average mean speed over the length of the 20 mph speed limit. The average mean speed for each pilot scheme has been used in the evaluation with the aim of assessing the effectiveness of the 20 mph speed limit in terms of vehicle speeds and driver behaviour as a whole, rather than individual locations or roads. A summary of the assessment of each scheme is provided in Appendix 1
- 4.2. The table in Appendix 2 summarises the average mean traffic speeds before and after the 20 mph speed limit was introduced, the consequential change in mean speeds, and the highest recorded mean speed of traffic after the 20 mph speed limit was implemented.
- 4.3. Appendix 3 contains graphs for each of the fourteen pilot schemes showing the percentage of compliance before the 20 mph limit was implemented alongside the level of compliance afterwards. Table 1 below summarises the level of compliance for each scheme and the change in compliance from before the speed limit was introduced. The table ranks the schemes in order of highest percentage of compliance to lowest.

Table 1: Compliance of vehicles travelling below 20 mph following implementation of the 20 mph speed limit and change from before

Pilot Scheme	% of vehicles travelling below 20 mph after the limit was introduced	% change of vehicles travelling below 20 mph from before scheme
Winnall Winchester	75.5	+1%
Wallington Fareham	72.4	+1.7%
Cherbourg Road Area Eastleigh	72	+20%
Highcliffe Winchester	49.6	+2.8%
Floral Way Andover	47.67	-4%
North Camp Farnborough	44.33	+9%
Fleet	44.33	+30.58%
Medstead	34	+8.67%
Hythe	33.33	+8%
Micheldever	27%	+1.3%

Dummer	25.5	-7.5%
Stanmore Winchester	22.67	-3.66%
Whitchurch	14.67	+3%
Chilbolton	12.33	-0.34%

+ improved compliance / - reduced compliance

5. Findings of the Technical Review

- 5.1. There are four pilot schemes (Wallington, Cherbourg Road area, North Camp and Winnall) where 'before' traffic speeds are all below 24 mph and have remained so after the 20 mph speed limit was introduced. The outcome of these four schemes reflects earlier national research findings that signed-only 20 mph speed limits are most appropriate for areas where vehicle speeds are already low. This recognised that if the mean speed is already at or below 24 mph on a road, introducing a 20 mph speed limit through signing alone is likely to lead to general compliance with the new speed limit. The average reduction of traffic speeds ranged between 0.25 and 2 mph.
- 5.2. There are ten pilot schemes where the highest mean speed recorded after the 20 mph speed limit was introduced was above 24 mph. The change in the average traffic speeds ranged between -1.8 and +1.4 mph. However, the highest mean speeds recorded after these 20 mph speed limits were introduced are not compliant with the lower speed limit regime. The outcome of these ten schemes again reflects earlier national research that signed-only 20 mph speed limits are most appropriate for areas where vehicle speeds are already low.
- 5.3. It should be noted that the four pilot schemes that appear to have resulted in successful 20 mph speed limits have merely served to formalise existing low speed environments with very marginal speed reductions having been achieved. Reductions elsewhere have been modest, and in some cases average speeds have even increased. The schemes have not resulted in average speeds that are compliant with the 20 mph limit where they were not already.
- 5.4. Overall the change in the average speed of traffic throughout all of the pilot schemes following the introduction of the 20 mph speed limit ranged between +1.4 mph and -2.0 mph with an average of reduction of 0.4 mph.
- 5.5. The assessment of compliance of the speed limit indicates that in general a successful reduction of the speed limit from 30 to 20 mph speed limit will require more than 70% of motorists already travelling less than 20 mph.

6. Results of the residents evaluation

6.1. Between 4 December 2017 and 7 January 2018, all residents living within the nine original 20mph pilot schemes were sent a postcard inviting them to complete an online evaluation form to share their views on the schemes. A copy of the paper form is provided in Appendix 4. This consultation with the residents of these nine original pilot schemes post implementation showed an average 76% of those who responded supported a lower speed limit in their area.

- 6.2. The evaluation process also encompassed the three rural areas by means of asking the relevant Parish Council's for their views. A number of individual residents from the three rural schemes also completed an evaluation form.
- 6.3. The number of responses received from each is outlined in Table 2 below. In total, 240 residents responses were received via the evaluation response form, with a further four submitted via email.

Table 2: Summary of responses received within each scheme

Urban Schemes	Responses	
Floral Way Andover	47	Rural and urban schemes with
Fleet	37	fewer than 10 responses have
Medstead	18	been combined for analysis.
Whitchurch	87	
Hythe	23	
Wallington Fareham	3	
Cherbourg Rd, Eastleigh	3	Poported as 'other urban'
Farnborough Old Town	7	≻Reported as 'other urban'.
Stanmore	6	J
Rural Schemes	Responses	
Chilbolton	7	
Dummer	0	≻Reported as 'rural areas'.
Micheldever	2	

- 6.4. Graphs and tables that give a graphical representation of the outcomes of the evaluation are provided in Appendix 5. As a result of a low number of responses (low base sizes), the data in this report can only be considered illustrative of respondent views at scheme level. There maybe some variance in the wider population.
- 6.5. From the guestions posed, the key outcomes of the evaluation are as follows:

Question 5 Residents views on safety & quality of life relating to traffic speeds

- Three quarters of respondents still felt that speed has some impact on safety and /or quality of life in their area (i.e. did not tick 'not a problem').
- The proportion of respondents who felt traffic speed was problematic in terms of safety fell in most pilot areas. The introduction of 20mph limits had less of an impact on quality of life.
- The impact of traffic speed on safety remains most marked in 'other urban' and 'rural areas'. In contrast less than a quarter of respondents in Fleet and Hythe continue to express notable concern* following the introduction of 20 mph limit (*ticked severe or 2).
- The impact of traffic speed on quality of life is most marked in Whitchurch and 'other urban areas'. No respondents in Fleet or rural areas thought traffic speed was a severe problem* following the introduction of 20mph limits (*ticked severe or 2).

Question 6 Residents feedback on quality of life

 Where concerns about quality of life remain, this mainly relates to personal wellbeing, noise and the ability to safely leave home.

Question 7 Residents views on whether traffic speeds had changed?

- One in three respondents felt that traffic speeds had slowed in their area since the 20mph speed restriction was introduced. However, of those who were able to provide a comparison, the largest number (nearly half) had not noticed a change in speed.
- Residents in rural areas along with Whitchurch felt that 20mph speed limit had been most effective.

Questions 8 & 9 Were the residents originally in favour of the 20 mph limit and has their opinion changed?

- Respondents who had strong views on 20mph speed limits prior to the launch of the schemes tended to maintain their stance.
- However, half of those who were initially indifferent to the 20mph speed limits are now in favour.
- Respondents in rural areas were most likely to have changed their minds in favour of 20mph speed limits. However, in the main, opinions remained unchanged from what they were before the limits were introduced.

Question 10 Has the 20 mph speed limit affected the driving speeds of residents?

- The 20mph speed limits also appear to have encouraged positive personal behaviours among responding motorists. Three quarters of respondents stated that they slowed their speed and/or drove with increased awareness where 20mph speed limits had been introduced.
- Over 1 in 5 residents felt that the 20mph speed limit had no effect on their own driving speeds.

Question 11 Other comments from residents

- Further comments suggest that enforcement and more targeted application could improve the effectiveness of the schemes.
- 6.6. Parish Councils that responded and their views are recorded in Appendix 6. All were supportive of the retention of the 20mph speed limits, but reflected the wider evaluation in highlighting that additional measures would improve their effectiveness. Dummer and Whitchurch specifically mentioned enforcement.

7. Enforcement - Police views

7.1. Hampshire Constabulary were asked to provide a statement on their position regarding the implementation and enforcement of 20 mph speed limits. The Superintendent of the Roads Policing – Joint Operations Unit of Hampshire Constabulary and Thames Valley responded as follows:

"As part of Hampshire County Council's evaluation and technical review of the Pilot Residential 20 mph speed limits, Hampshire Constabulary have been asked to provide a statement on our position regarding the implementation and enforcement of 20 mph speed limits.

Department of Transport guidance details that 20 mph speed limits, as with all speed limits, should be set at a level where they are largely 'self-enforcing'. Speed limits, including 20 mph restrictions, are more frequently adhered to by motorists when the existing conditions and design of the road lead to mean traffic speeds being compliant with the proposed speed limit.

Hampshire Constabulary will not routinely enforce 20 mph speed limits as a matter of course. With finite resources our enforcement of all traffic legislation is directed by a threat risk and harm approach. Where there is evidence to support that a road or given location presents a heightened risk this is where our officers will be deployed.

There are parallels to this approach and the County Council's policy of prioritising traffic and safety resources and measures on locations where they have evidence that they will reduce casualties. Hampshire Constabulary remains committed to making our roads safer and we support the County Council's current casualty led policy for speed limits also applying to requests for 20 mph restrictions."

8. Impact on road safety

- 8.1. The current overall projected accident rate for the pilots has in fact risen since the commencement of the scheme. This goes "against the grain" of the trend of similar severity accidents recorded across Hampshire more generally. However, given the random nature of the accidents, this is not considered statistically significant. Leaving these aside, the projected impact of the schemes upon the accident rate is thought to be neutral, and there is no evidence of enhanced road safety benefits.
- 8.2. Whilst the fourteen pilot schemes were not implemented on the grounds of road safety or casualty reduction, the number of injury accidents that occurred in the five year before period have been recorded for each scheme. The after monitoring period for each pilot scheme varies according to when the 20 mph speed limit was introduced. This ranges from 6 months (Micheldever) to 4 years and 1 month for those speed limits which have been implemented for the longest length of time (Wallington, Eastleigh, Hythe and Farnborough).

8.3. A projected annual accident rate has been calculated and compared with the five year before record for each pilot area. The equation used is as follows:

- 8.4 A comparison of the yearly injury accident rate before the introduction of the 20 mph speed limit and the current overall projected accident rate has been carried out. This records that an overall increase of 0.51 accidents per year is currently calculated for the fourteen pilot schemes.
- 8.5 As the lifetime of the fourteen pilots varies from one location to another, the overall impact on accidents will change as time moves on, and fluctuations are anticipated. Whilst currently a small projected increase in the accident rate has been calculated, it is likely that upon completion of the full after monitoring period there will be little or no change compared with the before accident rate.
- 8.6 There is an overall total of 95 accidents from the individual 5 year before periods for all the pilot schemes. The current projected total number of accidents in the after period is 97.53, an increase of 2.53 accidents over 5 years (0.51 annually). This equates to an increase of 2.66%. Currently in both the before and after periods there are no fatal accidents and the average proportion of slight and serious severity accidents is 83% and 17% respectively.
- 8.7 To provide some context on the projected impact on accidents that the pilot 20 mph speed limits may have, a study of slight and serious severity accidents recorded on the whole of the Hampshire County Council maintained road network has been undertaken for two different adjoining time periods to see what changes have occurred over recent years. The tables in Appendix 7 summarises the outcomes of these studies.
- 8.8 The 3 year and 5 year study periods show a reduction of all slight and serious severity accidents by 5.8% and 11% respectively.
- 8.9 In the pilot scheme areas, where in general low speed environments were already established, it would be expected that fewer accidents with lower severities have or will occur. The very small increase in accidents currently experienced within the 20 mph speed limits is contrary to the overall reduction in slight and serious severity accidents experienced throughout the whole of Hampshire in recent years.
- 8.10 Taking all of these factors into consideration, it can be concluded that there is no evidence of enhanced road safety benefits from these pilot schemes compared with that noticed for the entire road network maintained by the County Council.

8.11 In other 20 mph speed limit schemes implemented elsewhere in the country, concerns have been expressed that pedestrians and cyclists are lured into a false sense of security. For example pedestrians taking a chance crossing in front of what appears to be slower-moving vehicles. Given the small difference in accident numbers, there appears little or no evidence to suggest that this would be borne out by a more detailed examination of the accident statistics for these pilot schemes.

9. Case Studies and National Study

- 9.1 A review was also conducted of 20mph speed limits applied in other authorities, including in residential areas, and of national trends generally. The general findings suggest that signed-only 20mph schemes generally achieve relatively small speed reductions of 1–2mph. The results of the examination of accident rates where these schemes were applied were mixed in terms of changes to the severity and number of accidents but overall these did not show any significant reductions.
- 9.2 In 2014 the Department for Transport commissioned extensive research into the effectiveness of 20 mph signed only speed limits, and interim data on speeds and road user attitudes has been made available. While the final findings of this research had been expected before completion of the Hampshire pilots, the conclusion date has been put back on several occasions and a final report is now expected at some point in the next twelve months. However, the interim findings of the DfT research relating to speeds and residents' views closely mirror the outcomes of the Review of Residential 20 Pilot Programme, as reported in this paper.

10. Air Quality

- 10.1. The findings of the review were that the recent Residential 20mph Speed Limit Pilots had a very limited impact on traffic speeds, and as such the impact on emissions is also thought to be limited. The Hampshire Constabulary have indicated that they would not look to routinely enforce such speed restrictions, and the option to use physical traffic calming interventions would result in additional braking and acceleration, which collectively add to the emission of exhaust fumes and polluting particles.
- 10.2. Whilst there have been no specific air quality tests carried out as part of the Pilot Residential 20 mph speed limit project, consideration has been given to various studies and reports that have been carried out on this subject relating to climate change and pollution as follows:

An evaluation of the estimated impacts on vehicle emissions of a 20mph speed restriction in central London

Air quality impacts of speed-restriction zones for road traffic.

20mph Zones and Speed Limits Factsheet - ROSPA

Review of 20mph Speed Limits - Derbyshire County Council

- 10.3. Key topics covered by previous research includes:
 - Whether limiting traffic speed to 20 mph has an impact upon fuel use and
 emissions either detrimentally or beneficially. The most important factors
 causing pollution in cities are the volume of traffic and types of vehicles
 being driven (petrol and diesel), as well as driver behaviour. The speed of
 traffic, particularly in city centres, is not a major factor in air quality.
 However, previous studies on this subject give very different results and
 have proven inconclusive.
 - The impact of modal shift encouraging people to move away from driving to other forms of transport such as walking and cycling. This has the potential to reduce fuel use and emissions, which ultimately contributes to better air quality.
- 10.3 In view of the minor impacts that the 20 mph speed limits have had on the measured speed of traffic, any impacts on air quality are also likely to be minimal. A number of air quality monitoring sites are located within the Winchester City Centre scheme. A comparison of the speed data shows that the average mean speeds reduced by 0.5 mph from an average of 21.4 mph to 20.9 mph on the roads which form the one way system and were included within the extended scheme in August 2014. The traffic impacts in terms of measured speed reduction for this area are limited, and any air quality improvements could not be attributed to the 20 mph scheme. Of far more significant importance since the extension of the Winchester City centre scheme in terms of air quality would have been the switch from euro V to VI European emission standard engines for most of the bus fleet.
- 10.4 Since 20 mph speed limits are most appropriate for areas where vehicle speeds are already aligned to a lower speed limit regime, and reduction in traffic speeds tends to be marginal, it is likely that area-wide 20 mph limits would neither improve nor worsen air pollution in terms of carbon emissions and fuel consumption.

11. Conclusions

- 11.1. In summary the key findings of the review are as follows:
 - Four pilot schemes have demonstrated compliance with the 20 mph speed limits, but these have merely served to formalise existing low speed environments with very marginal speed reductions having been achieved.
 - Reductions elsewhere have been modest and in some cases average speeds have even increased.
 - The only pilot schemes that have seen average speeds below the new speed limit were in areas where averages were already under 20mph.
 - In terms of accident and injury data, the impact of the pilot schemes upon road safety is projected to be neutral and there is no evidence of enhanced road safety benefits compared with that observed for the entire road network maintained by the County Council.

- Hampshire Constabulary will not routinely enforce 20 mph speed limits as a
 matter of course, except where there is evidence to support that a road or a
 given location presents a heightened risk, which would in any case be
 consistent with the County Council's Traffic Management policy since 2016,
 which requires the prioritising of safety and casualty reduction initiatives over
 all other interventions.
- The pilots received some positive feedback from residents, the majority of whom observed that their own driving behaviour became more compliant as a result of the pilots, and one third noticed a decrease in speeds in their area. However, the majority of residents felt that motorists continue to exceed the speed limit and the pilots do not appear to have "won round" residents who were initially opposed to their introduction.
- Residents who responded to the survey feel that better enforcement and a more targeted approach to applying 20 mph speed limits would improve their effectiveness.

CORPORATE OR LEGAL INFORMATION:

Links to the Strategic Plan

Hampshire maintains strong and sustainable economic growth and prosperity:	No
People in Hampshire live safe, healthy and independent lives:	Yes
People in Hampshire enjoy a rich and diverse environment:	Yes
People in Hampshire enjoy being part of strong, inclusive communities:	Yes

Other Significant Links

Links to previous Member decisions:			
<u>Title</u>	<u>Date</u>		
Executive Member - Environment & Transport, Residential 20 Pilot Project	3 April 2012 11 September		
Executive Member – Environment and Transport, Proposed 20 miles per hour Residential Speed Limit Trials	2012		
Executive Member- Environment & Transport, 20mph Speed Limit Pilot - Winnall-Highcliffe, Winchester	11 September 2012		
Executive Member for Economy, Transport and Environment, Residential 20 Pilot Programme - Update	23 July 2013		
Economy, Transport and Environment Select Committee, 20 mph Speed Limits	21 January 2014		
Executive Member for Economy, Transport and Environment, Residential 20 mph pilot programme – additional rural	6 May 2014		
Executive Member for Economy, Transport and Environment - Future Traffic Management Policy	19 May 2016		
Direct links to specific legislation or Government Directives			
<u>Title</u>	<u>Date</u>		

Section 100 D - Local Government Act 1972 - background documents

The following documents discuss facts or matters on which this report, or an important part of it, is based and have been relied upon to a material extent in the preparation of this report. (NB: the list excludes published works and any documents which disclose exempt or confidential information as defined in the Act.)

<u>Document</u> <u>Location</u>

None

IMPACT ASSESSMENTS:

1. Equality Duty

- 1.1. The County Council has a duty under Section 149 of the Equality Act 2010 ('the Act') to have due regard in the exercise of its functions to the need to:
 - Eliminate discrimination, harassment and victimisation and any other conduct prohibited under the Act;
 - Advance equality of opportunity between persons who share a relevant protected characteristic (age, disability, gender reassignment, pregnancy and maternity, race, religion or belief, gender and sexual orientation) and those who do not share it;
 - Foster good relations between persons who share a relevant protected characteristic and persons who do not share it.

Due regard in this context involves having due regard in particular to:

- a) The need to remove or minimise disadvantages suffered by persons sharing a relevant characteristic connected to that characteristic;
- b) Take steps to meet the needs of persons sharing a relevant protected characteristic different from the needs of persons who do not share it;
- c) Encourage persons sharing a relevant protected characteristic to participate in public life or in any other activity which participation by such persons is disproportionally low.

1.2. Equalities Impact Assessment:

The proposal is considered to have a neutral impact on people with protected characteristics. There will be an overall positive impact for all road users arising from this decision, as it will help to align all activity to the Traffic Management policy, which prioritises safety and casualty reduction. As the pilots generally made very little impact on traffic speeds and accident trends, it is not thought that the decisions recommended in this report will have a disproportionate impact on any groups with protected characteristics.

2. Impact on Crime and Disorder:

2.1. This matter is not expected to have an impact on crime and disorder.

3. Climate Change:

a) How does what is being proposed impact on our carbon footprint / energy consumption?

The proposal in itself has no impact on climate change. If 20 mph speed limits help residents to feel safer there is scope to reduce fuel consumption and the carbon footprint of car travel if pedestrians and cyclists make more local journeys by these modes of transport.

.

- b) How does what is being proposed consider the need to adapt to climate change, and be resilient to its longer term impacts?
 - It is considered that the proposal will have no impact on the need to adapt to climate change and be resilient to its longer term impacts.

Wallington Fareham

Measured mean traffic speeds before the 20 mph speed limit was implemented ranged between 13.8mph and 23.4mph, with an average of 17.67mph

Measured mean traffic speeds after the 20 mph speed limit was implemented ranged between 13.4mph and **23.8mph**, with an average of 17.4mph

The comparison of the range of traffic speeds before and after the 20 mph limit was implemented shows that afterwards the minimum traffic speed reduced by 0.4mph and the maximum increased by 0.4mph. Overall there has been a very small reduction in traffic speeds of approx. 0.25mph.

Before traffic speeds were below 24.0mph and remain so after the 20 mph limit was implemented.

Cherbourg Road area, Eastleigh

Measured mean traffic speeds before the 20 mph speed limit was implemented ranged between 18.8mph and 21.1mph, with an average of 19.95mph

Measured mean traffic speeds after the 20 mph speed limit was implemented ranged between 16.6mph and **19.2mph**, with an average of 17.9mph

The comparison of the range of traffic speeds before and after the 20 mph limit was implemented shows that afterwards both the minimum traffic speed reduced by 2.2mph and the maximum reduced by 1.9mph. Overall there has been a reduction in traffic speeds of approx. 2mph.

Before traffic speeds were below 24.0mph and remain so after the 20 mph limit was implemented.

Stanmore, Winchester

Measured mean traffic speeds before the 20 mph speed limit was implemented ranged between 22.1mph and 27.1mph, with an average of 24.97mph

Measured mean traffic speeds after the 20 mph speed limit was implemented ranged between 23.6mph and **27.6mph**, with an average of 25.57mph

The comparison of the range of traffic speeds before and after the 20 mph limit was implemented shows that afterwards the minimum traffic speed increased by 1.5mph and the maximum increased by 0.5mph. Overall there has been a increase in traffic speeds of approx. 0.5mph.

Before traffic speeds were above 24.0mph and remain so after the 20 mph limit was implemented.

Medstead

Measured mean traffic speeds before the 20 mph speed limit was implemented ranged between 20.7mph and 31.7mph, with an average of 25.34mph

Measured mean traffic speeds after the 20 mph speed limit was implemented ranged between 18.4mph and **32.0mph**, with an average of 23.83mph

The comparison of the range of traffic speeds before and after the 20 mph limit was implemented shows that afterwards the minimum traffic speed increased by 2.3mph and the maximum increased by 0.3mph. Overall there has been a decrease in traffic speeds of approx. 1.5mph.

Before traffic speeds were above 24.0mph and have reduced to around this level after the 20 mph limit was implemented.

Hythe

Measured mean traffic speeds before the 20 mph speed limit was implemented ranged between 20.8mph and 26.7mph, with an average of 23.07mph

Measured mean traffic speeds after the 20 mph speed limit was implemented ranged between 20.4mph and **25.4mph**, with an average of 22.4mph

The comparison of the range of traffic speeds before and after the 20 mph limit was implemented shows that afterwards the minimum traffic speed decreased by 0.4mph and the maximum decreased by 1.3mph. Overall there has been a decrease in traffic speeds of approx. 0.7mph.

Before traffic speeds were above 24.0mph and remain so after the 20 mph limit was implemented.

Floral Way area, Andover

Measured mean traffic speeds before the 20 mph speed limit was implemented ranged between 19.1mph and 26.9mph, with an average of 21.97mph

Measured mean traffic speeds after the 20 mph speed limit was implemented ranged between 19.6mph and **24.7mph**, with an average of 21.8mph

The comparison of the range of traffic speeds before and after the 20 mph limit was implemented shows that afterwards the minimum traffic speed increased by 0.5mph and the maximum decreased by 2.2mph. Overall there has been a decrease in traffic speeds of approx. 0.2mph.

Before traffic speeds were above 24.0mph and remain so after the 20 mph limit was implemented.

Whitchurch

Measured mean traffic speeds before the 20 mph speed limit was implemented ranged between 22.9mph and 29.4mph, with an average of 27.07mph

Measured mean traffic speeds after the 20 mph speed limit was implemented ranged between 23.6mph and **29.2mph**, with an average of 26.87mph

The comparison of the range of traffic speeds before and after the 20 mph limit was implemented shows that afterwards the minimum traffic speed increased by 0.7mph and the maximum decreased by 0.2mph. Overall there has been a small decrease in traffic speeds of approx. 0.2mph.

Before traffic speeds were above 24.0mph and remain so after the 20 mph limit was implemented.

North Camp, Farnborough

Measured mean traffic speeds before the 20 mph speed limit was implemented ranged between 21.1mph and 23.2mph, with an average of 22.33mph

Measured mean traffic speeds after the 20 mph speed limit was implemented ranged between 19.0mph and **23.2mph**, with an average of 21.37mph

The comparison of the range of traffic speeds before and after the 20 mph limit was implemented shows that afterwards the minimum traffic speed decreased by 2.1mph and the maximum remained unchanged. Overall there has been a decrease in traffic speeds of approx. 1mph.

Before traffic speeds were below 24.0mph and remain so after the 20 mph limit was implemented.

Fleet

Measured mean traffic speeds before the 20 mph speed limit was implemented ranged between 24.9mph and 31.3mph, with an average of 27.82mph

Measured mean traffic speeds after the 20 mph speed limit was implemented ranged between 23.1mph and 27.8mph, with an average of 25.23mph

Measured mean traffic speeds 27 months after the 20 mph speed limit was implemented ranged between 23.5mph and **28.6mph**, with an average of 26.03mph

The comparison of the range of traffic speeds before and 27 months after the 20 mph limit was implemented shows that afterwards the minimum traffic speed decreased by 1.4mph and the maximum decreased by 2.7mph. Overall there has been a decrease in traffic speeds of approx. 1.8mph.

Before traffic speeds were above 24.0mph and remain so after the 20 mph limit was implemented.

Chilbolton

Measured mean traffic speeds before the 20 mph speed limit was implemented ranged between 25.9mph and 29.3mph, with an average of 27.2mph

Measured mean traffic speeds after the 20 mph speed limit was implemented ranged between 26.7mph and **28.5mph**, with an average of 27.77mph

The comparison of the range of traffic speeds before and after the 20 mph limit was implemented shows that afterwards the minimum traffic speed increased by 0.8mph and the maximum increased by 0.5mph. Overall there has been a increase in traffic speeds of approx. 0.5mph.

Before traffic speeds were above 24.0mph and remain so after the 20 mph limit was implemented.

Dummer

Measured mean traffic speeds before the 20 mph speed limit was implemented ranged between 21.6mph and 25.5mph, with an average of 23.55mph

Measured mean traffic speeds after the 20 mph speed limit was implemented ranged between 24.4mph and **25.1mph**, with an average of 24.95mph

The comparison of the range of traffic speeds before and after the 20 mph limit was implemented shows that afterwards the minimum traffic speed increased by 2.8mph and the maximum decreased by 0.4mph. Overall there has been a increase in traffic speeds of approx. 1.4mph.

Before traffic speeds were above 24.0mph and remain so after the 20 mph limit was implemented.

Micheldever

Measured mean traffic speeds before the 20 mph speed limit was implemented ranged between 22.1mph and 26.4mph, with an average of 24.8mph

Measured mean traffic speeds after the 20 mph speed limit was implemented ranged between 21.45mph and **27.5mph**, with an average of 25.25mph

The comparison of the range of traffic speeds before after the 20 mph limit was implemented shows that afterwards the minimum traffic speed decreased by 0.65mph and the maximum increased by 1.1mph. Overall there has been an increase in traffic speeds of approx. 0.45mph.

Before traffic speeds were above 24.0mph and remain so after the 20 mph limit was implemented. .

Winnall Winchester

Measured mean traffic speeds before the 20 mph speed limit was implemented ranged between 16.9mph and 20.5mph, with an average of 18.18mph

Measured mean traffic speeds after the 20 mph speed limit was implemented ranged between 14.5mph and **20.7mph**, with an average of 17.82mph

The comparison of the range of traffic speeds before and after the 20 mph limit was implemented shows that afterwards the minimum traffic speed increased by 0.7mph and the maximum increased by 0.2mph. Overall there has been a very small reduction in traffic speeds of approx. 0.4mph.

Before traffic speeds were below 24.0mph and remain so after the 20 mph limit was implemented. Data suggests that drivers that were prepared to drive slower have increased their speed perhaps seeing 20 as a target/acceptable.

Highcliffe Winchester

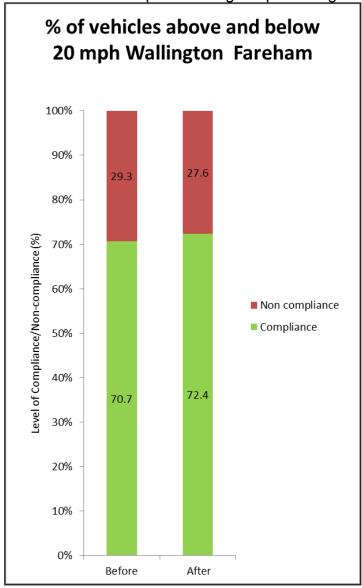
Measured mean traffic speeds before the 20 mph speed limit was implemented ranged between 16.1mph and 25.7mph, with an average of 21.16mph

Measured mean traffic speeds after the 20 mph speed limit was implemented ranged between 16.1mph and **25.5mph**, with an average of 21.08mph

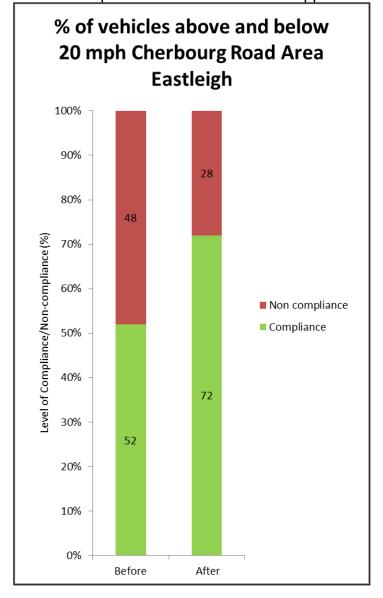
The comparison of the range of traffic speeds before and after the 20 mph limit was implemented shows that afterwards the minimum traffic speed has remained unchanged and the maximum decreased by 0.2 mph. Overall there has been a very small reduction in traffic speeds of approx. 0.1mph.

Before traffic speeds were above 24.0mph and remain so after the 20 mph limit was implemented.

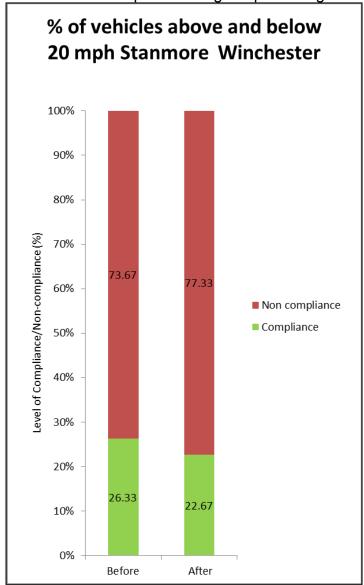
Pilot Scheme Location	Avg. mean traffic speed before	Avg. mean traffic speed after	Change in mean speeds before/after	Highest mean speed recorded after
Wallington Fareham	17.67mph	17.4mph	Decrease	23.8mph
Cherbourg Road area, Eastleigh	19.95mph	17.9mph	Decrease	19.2mph
North Camp, Farnborough	22.33mph	21.37mph	Decrease	23.2mph
Winnall Winchester	18.18mph	17.82mph	Decrease	20.7mph
Hythe New Forest	23.07mph	22.4mph	Decrease	25.4mph
Floral Way area, Andover	21.97mph	21.8mph	Decrease	24.7mph
Dummer Basingstoke	23.55mph	24.95mph	Increase	25.1mph
Highcliffe Winchester	21.16mph	21.08mph	Decrease	25.5mph
Stanmore, Winchester	24.97mph	25.57mph	Increase	27.6mph
Fleet	27.82mph	26.03mph	Decrease	28.6mph
Chilbolton	27.2mph	27.77mph	Increase	28.5mph
Micheldever	24.8mph	25.25mph	Increase	27.5mph
Medstead	25.34mph	23.83mph	Decrease	32.0mph
Whitchurch	27.07mph	26.87mph	Decrease	29.2mph



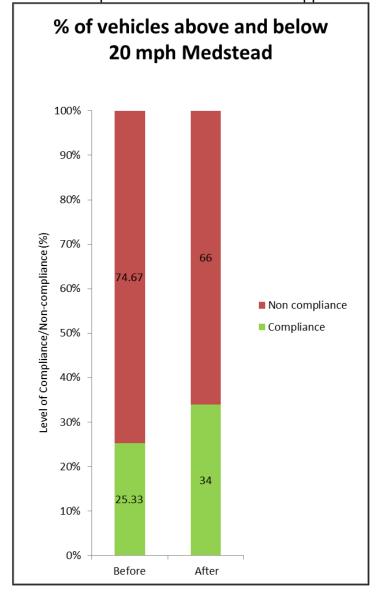
Avg. mean traffic speeds before: 17.67 mph Avg. mean traffic speeds after: 17.4 mph Highest mean speed after: 23.8 mph



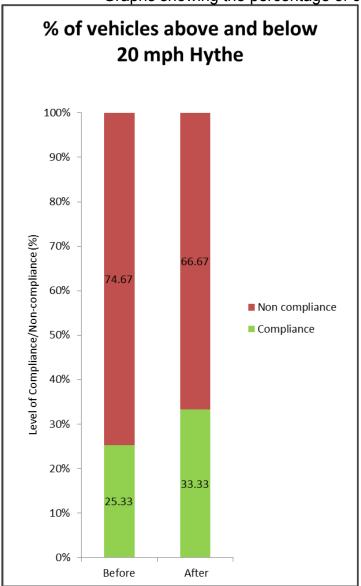
Avg. mean traffic speeds before: 19.95 mph Avg. mean traffic speeds after: 17.9 mph Highest mean speed after: 19.2 mph



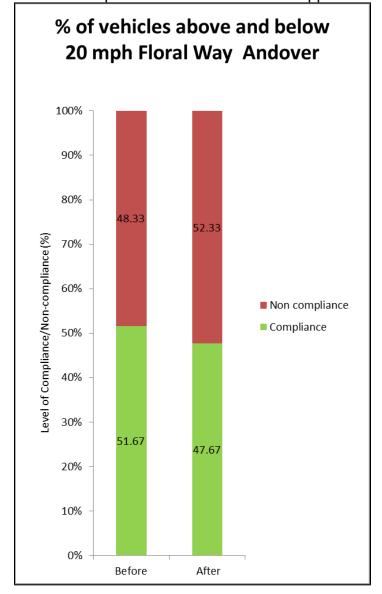
Avg. mean traffic speeds before: 24.97 mph Avg. mean traffic speeds after: 25.57 mph Highest mean speed after: 27.6 mph



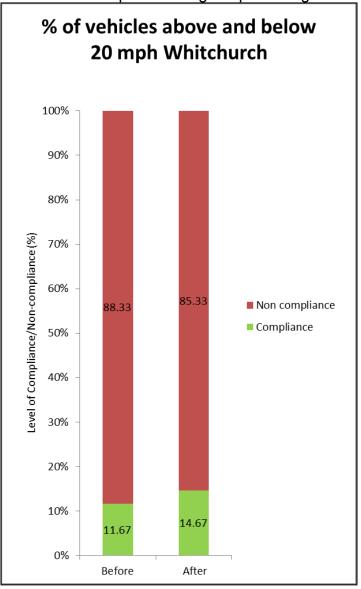
Avg. mean traffic speeds before: 25.34 mph Avg. mean traffic speeds after: 23.83 mph Highest mean speed after: 32.0 mph



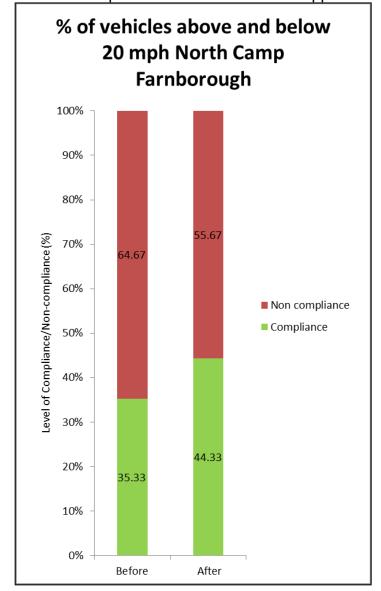
Avg. mean traffic speeds before: 23.07 mph Avg. mean traffic speeds after: 22.4 mph Highest mean speed after: 25.4 mph



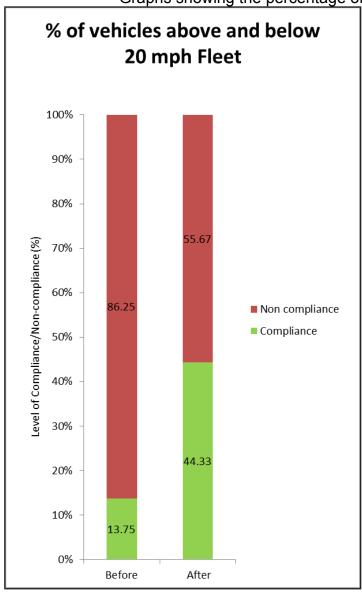
Avg. mean traffic speeds before: 27.97 mph Avg. mean traffic speeds after: 21.8 mph Highest mean speed after: 24.7 mph



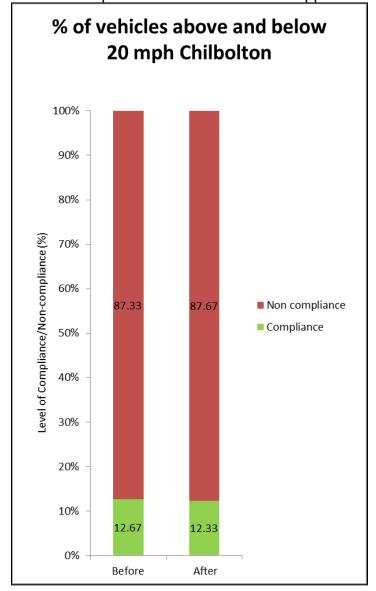
Avg. mean traffic speeds before: 27.07 mph Avg. mean traffic speeds after: 26.87 mph Highest mean speed after: 29.2 mph



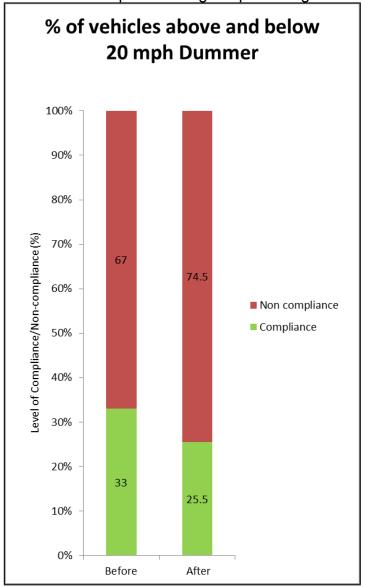
Avg. mean traffic speeds before: 22.33 mph Avg. mean traffic speeds after: 21.37 mph Highest mean speed after: 23.2 mph



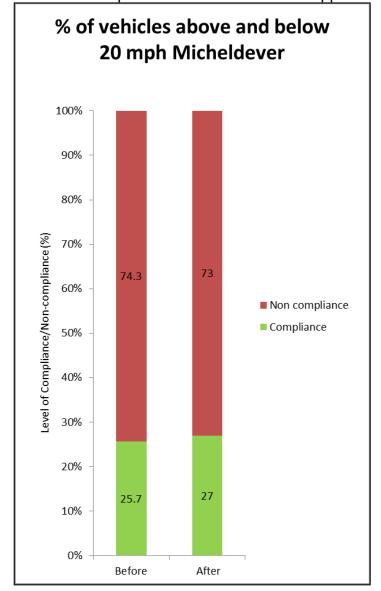
Avg. mean traffic speeds before: 27.82 mph Avg. mean traffic speeds after: 28.6 mph Highest mean speed after: 28.6 mph



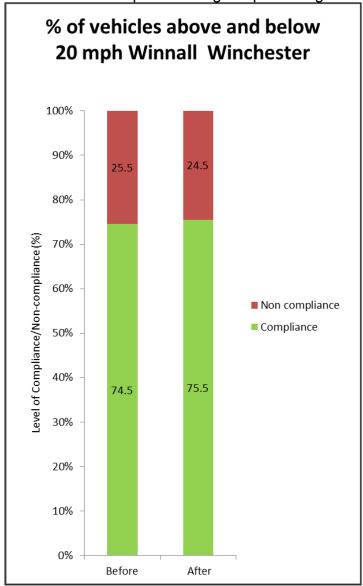
Avg. mean traffic speeds before: 27.2 mph Avg. mean traffic speeds after: 27.77 mph Highest mean speed after: 28.5 mph



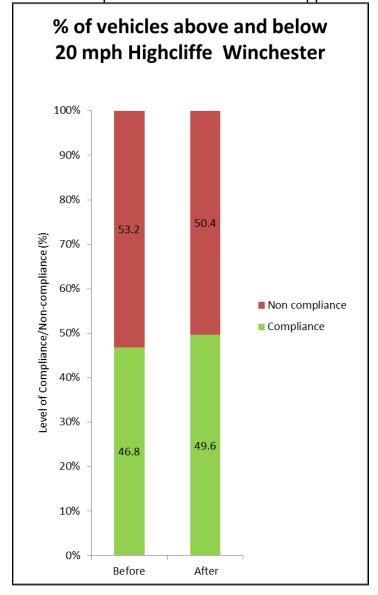
Avg. mean traffic speeds before: 23.55 mph Avg. mean traffic speeds after: 24.95 mph Highest mean speed after: 25.1 mph



Avg. mean traffic speeds before: 24.8 mph Avg. mean traffic speeds after: 25.25 mph Highest mean speed after: 27.5 mph



Avg. mean traffic speeds before: 18.18 mph Avg. mean traffic speeds after: 17.82 mph Highest mean speed after: 20.7 mph



Avg. mean traffic speeds before: 21.16 mph Avg. mean traffic speeds after: 21.08 mph Highest mean speed after: 25.5 mph Evaluation Form Appendix 4

Residential 20mph Speed Limit Evaluation



Since 2013, a number of residential areas across Hampshire have been trialling 20mph speed limit restrictions. We are now evaluating these pilot schemes to help understand their impact on the local area. As a resident living within a 20mph pilot area, we would very much like to hear your views to help inform future decisions relating to residential speed limits.

To share your views, please complete this questionnaire, and return it in the freepost envelope provided by 11:59pm on 7 January 2018. If you do not have a freepost envelope, please post to FREEPOST Hampshire.

Data Protection Statement

Hampshire County Council adheres to the requirements of the UK Data Protection Act 1998. The information collected will be used as part of this evaluation process and will be used by Hampshire County Council for analysis purposes only. It will not be shared with any other third parties. All individual responses will be kept confidential. Responses from groups or organisations may be published in full. All data will be securely retained and kept for one year after the end of the evaluation process and then destroyed.

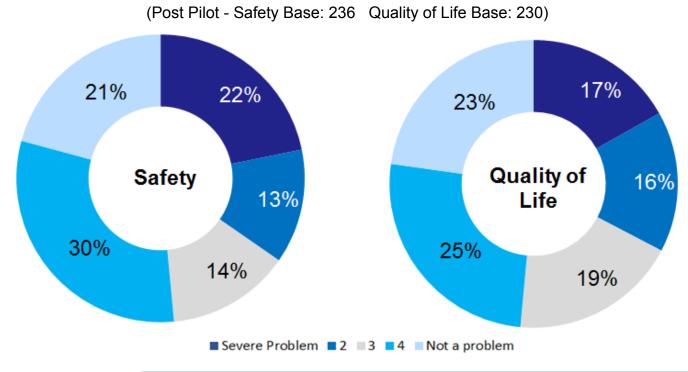
validate y		please en	ter the first	nisations withir 5 digits of your 3 8).		
Are you re	sponding(tick one o	nly)			
As an	individual (Go	to Q5)				
On be	half of a group	or organ	isation (Go t	o Q2)		
As an	elected repres	entative	of the local	area (eg. parisl	n councillor)	(Go to Q5)
Please tel	us the name	of your gr	oup / organ	isation. (write ii	n)	
	itely how many ? (tick one onl		does your g	roup / organisa	tion represer	nt within the
Betwe	en 1 and 10			Between *	101 and 150	
Betwe	en 11 and 50			Between	151 and 200	
Betwe	en 51 and 100)		More than	201	
	tent do you fe ox on each lin		peed is a p	roblem in your	local area in	terms of
	Sev	/ere				Not a
	prol	olem	4	3	2	problem
Safety						
Quality of	life					

Evaluation Form Appendix 4

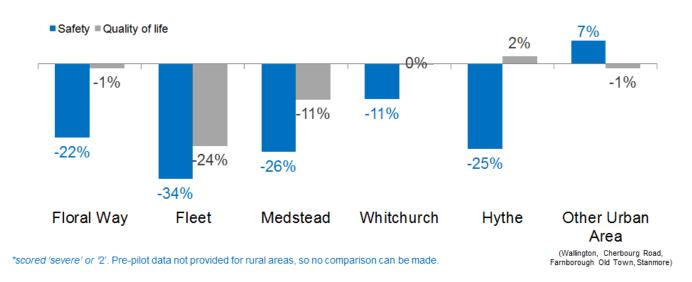
Do you think that the speed of traffic in your local area has changed since the 20 speed limit was introduced? (tick one only)
Yes, traffic speeds have increased
Yes, traffic speeds have decreased
No, I haven't noticed a change in speed
Unsure
I wasn't living here when the 20mph speed limit was introduced (Go to Q10)
Were you originally in favour of a 20mph speed limit for your local area? (tick one only)
Yes No
☐ I was indifferent ☐ Can't remember (Go to Q10)
Has your opinion changed since the 20mph speed limit was introduced? (tick one only)
Yes, I am now in favour of the 20mph limit
Yes, I now oppose the 20mph limit
Yes, I'm now indifferent to the 20mph limit
No, my opinion has not changed
Unsure
Would you say that the 20mph speed limit has affected your own driving speeds? (tick all that apply)
☐ I drive more slowly in the 20mph area
☐ I'm more aware of my speed when I'm driving in the 20mph area
No, not really if I'm honest
☐ I don't drive
If you have any other comments about the impact of the 20mph speed limit pilot i local area, please provide them in the box below. (write in)
local area, please provide them in the box below. (write in)

Thank you for sharing your views.
Please ensure we receive your response by 11:59pm on 7 January 2018

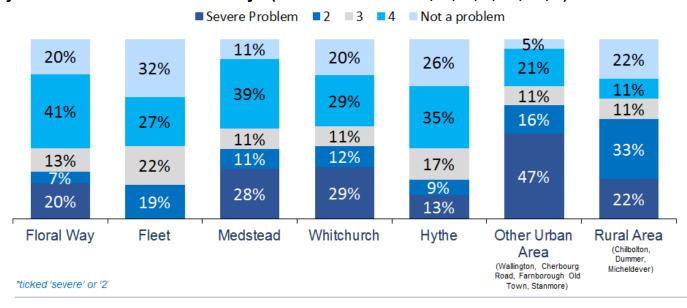
Question 5: To what extent do you feel traffic speed is a problem in your local area in terms of...?



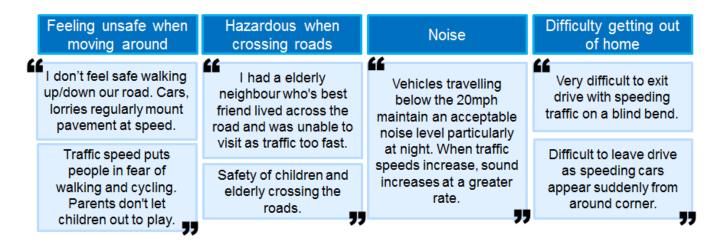
Question 5: 'To what extent do you feel traffic speed is a problem in your local area in terms of. .' Percentage point change in proportion of residents perceiving speed had a negative impact* on safety and quality of life - pre vs post implementation, by location (Base: 47,37,18, 87, 23, 19)



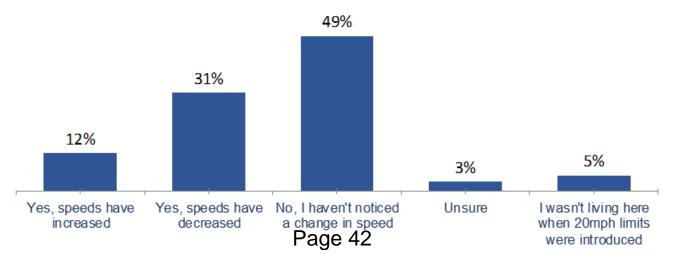
Question 5: For each scheme – To what extent do you feel traffic speed is a problem in your local area in terms of safety? (Post Pilot - Base: 47,37,17, 8, 23, 19, 9)



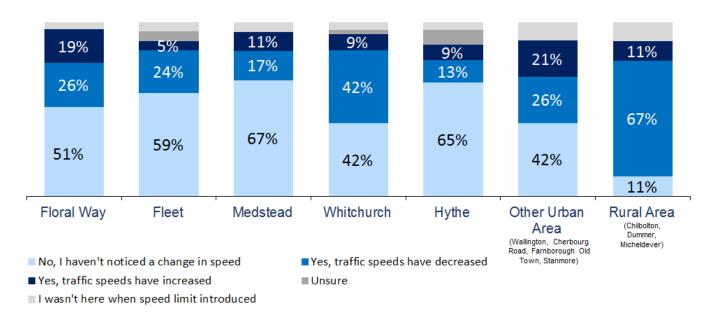
Question 6: Please tell us, briefly, how traffic speed affects quality of life in your local area (Base: 35)



Question 7: Do you think that the speed of traffic in your local area has changed since the 20mph speed limit was introduced? (Base: 239)



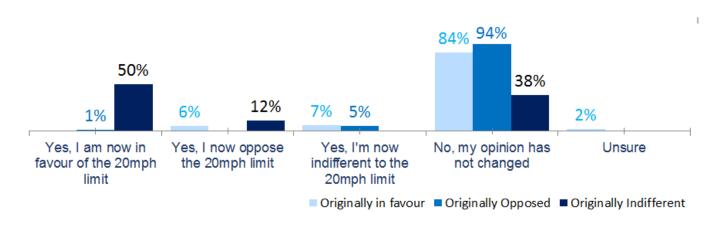
For each scheme – Reported change in perceptions of traffic speed post implementation (Base: 47,37,18, 86, 23, 19, 9)



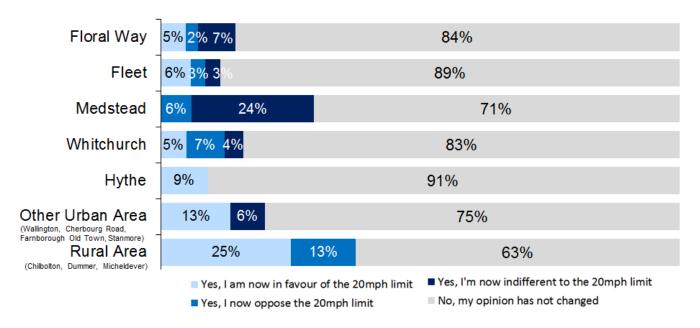
Question 8: Were you originally in favour of a 20mph speed limit for your local area? (Base: 227)



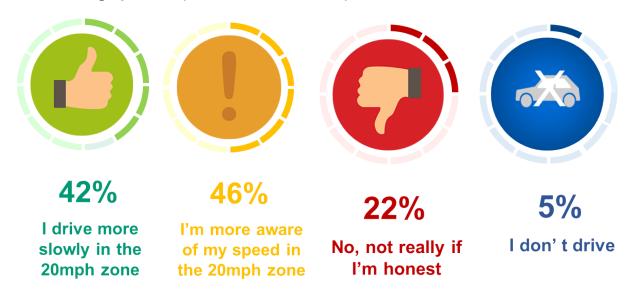
Question 9: Has your opinion changed since the 20mph speed limit was introduced? (Base: 121, 77, 26)



For each scheme – Has your opinion changed since the 20mph speed limit was introduced? (Base: 43, 35,17, 83, 22, 16, 8)



Question 10: Would you say that the 20mph speed limit has affected your own driving speeds? (Multicode, Base: 223)



Question 11: Further comments about the impact of the 20mph schemes (Base: 203)

Lack of enforcement

This scheme would be more effective than it is if there was ANY evidence of it being enforced.

The 20mph is not policed in my area, very few motorists take any notice.

Everyone locally knows if you ignore the limit there's no one around to check and potentially enforce.

Still ignored

A significant percentage of motorists ignore the limit and travel at more than the old limit.

Since the introduction of the 20mph the cars only slowed down for the first 7 days.

Speeds are now on average over 30 mph.

A significant percentage of motorists ignore the limit and travel at more than the old limit.

Specific, not blanket

Targeting specific areas where speed should be reduced, such as near schools and residential care homes, is more sensible and drivers are more likely to adhere.

The 20mph limit has been applied in a NON-TARGETED BLANKET APPROACH, being so widespread as to result in it being widely ignored

77

Dummer Parish Council noted that it generally felt "happy with the 20mph speed limit and would like it to remain as it believes generally speeding has decreased, however, it is has not completely solved the issue within the village. The value would be higher if it was enforced."

Whitchurch, the Town Council noted that

"Slower speeds result in safer roads and pavements as well as providing an enhanced quality of life for local residents. With the planned growth in housing, expansion of the schools, and business development, all with the inevitable increase in traffic, mean slower speeds are essential to provide an environment conducive to safe walking and cycling and the benefits they bring. Whitchurch Town Council supports retention of the existing 20mph limits and in addition calls for effective enforcement measures."

The response from **Micheldever Parish Council** noted that traffic speeds had decreased and that the Council's original stance of supporting the introduction of 20mph limits had not changed. However, they also noted that "20mph is too slow for the outer edges of the village and causes people to ignore the limit in the centre of the village where it is most necessary that speed is reduced. The narrow roads, tight corners, parked vehicles and other obstacles make even low speeds hazardous to pedestrians, property and verges."

Study 1: 3 year review periods

Period 1	Average Number of accidents & (severity %)	Period 2	Average Number of accidents & (severity %)	Change (%)
3 years 2011-2013	2619 (79% slight, 21% serious)	3 years 2014-2016	2467 (76% slight, 24% serious)	-5.8%

Study 2: 5 year review periods

Pe	eriod 1	Average Number of accidents & (severity %)	Period 2	Average Number of accidents & (severity %)	Change (%)
	years 07-2011	2811 (82% slight,18% serious)	5 years 2012-2016	2496 (77% slight, 23% serious)	-11%



HAMPSHIRE COUNTY COUNCIL

Report

Committee: Economy, Transport & Environment Select Committee	
Date : 5 June 2018	
Title: Highways Permit Scheme	
Report From: Director of Economy, Transport and Environment	

Contact name: Ian Ackerman

Tel: 01962 832233 Email: ian.ackerman@hants.gov.uk

1. Purpose of Report

1.1. For the Economy, Transport & Environment Select Committee to pre-scrutinise the proposals for developing a Highways Permit Scheme to replace the existing Noticing System for managing street works in Hampshire (see report attached due to be considered at the decision day of the Executive Member for Environment and Transport at 2.00pm on Tuesday 5 June 2018).

2. Recommendation

That the Economy, Transport and Environment Select Committee:

2.1. Either:

Support the recommendations being proposed to the Executive Member for Environment and Transport in section 1 (page 1) of the attached report.

Or:

Agree any alternative recommendations to the Executive Member for Environment and Transport, with regards to the proposals set out in the attached report.



HAMPSHIRE COUNTY COUNCIL

Decision Report

Decision Maker: Executive Member for Environment and Transport	
Date: 5 June 2018	
Title:	Highways Permit Scheme
Report From:	Director of Economy, Transport and Environment

Contact name: lan Ackerman

Tel: 01962 832233 Email: ian.ackerman@hants.gov.uk

1. Recommendations

- 1.1 That the Executive Member for Environment and Transport notes progress made on developing a Highways Permit Scheme to replace the existing Noticing System for managing street works in Hampshire, and approves the proposal for a Highways Permit Scheme to apply only for works that are considered to have a high impact on traffic.
- 1.2 That the Executive Member for Environment and Transport approves consultation with utility companies and other key stakeholders on the proposed Highways Permit Scheme, and that the results are reported to the Executive Member as part of a further report later in the year on the implementation of the proposal

2. Executive Summary

- 2.1 The purpose of this paper is to update the Executive Member for Environment and Transport on progress made on developing a Highways Permit Scheme to replace the existing Noticing System for managing street works in Hampshire and to seek authority to carry out consultation on the proposed scheme.
- 2.2 This paper sets out the costs and benefits of the proposed Permit Scheme, which indicate that the proposal is financially beneficial to the local economy, and will reduce congestion caused by uncoordinated or poorly managed road works, which is a major cause of frustration for residents and businesses.
- 2.3 The paper considers the alternative options for a Permit Scheme and recommends such a scheme to apply only for works that are considered to have a high impact on traffic. This will focus resources on the desired enhanced management of works, having a greater potential impact on traffic, while minimising costs to utility companies and the County Council for works having a low impact on traffic.

3. Contextual information

- 3.1 The New Roads and Street Works Act 1991 provides utility companies with legal rights to place and maintain their apparatus in the public highway. Utility companies must work in accordance with National Codes of Practices and Specifications. Under the current Noticing system for managing street works in Hampshire, utility companies must submit notices of their works to the County Council to enable works to be coordinated. Similar processes are in place to manage County Council works and other licensed works.
- 3.2 Each year the County Council coordinates approximately 35,000 utility works and 25,000 County Council works and other licensed activities. These works generate in the region of 230,000 notices. The County Council uses these notices to coordinate works.
- 3.3 Under a Permit Scheme, all works promoters, including the County Council, will require a Permit before working.
- 3.4 Permit Schemes were introduced by Part 3 of the 2004 Traffic Management Act as amended by the Deregulation Act 2015. The structure of schemes is described by the 2007 Traffic Management Permit Scheme (England) Regulations as amended in 2015.
- 3.5 In 2011, the Hampshire County Council Environment and Transport Select Committee concluded an investigation into the coordination and regulation of all works on Hampshire County Council's highways. The review was in response to changes in legislation that had allowed local authorities to consider alternative methods of coordinating and regulating works on the highway, including Permit Schemes. The Select Committee investigation concluded that the advantages of a Permit Scheme over and above the Noticing System in place at that time were not sufficient to justify the additional costs associated with a Permit Scheme. This recommendation was based in part on consultation with comparative local authorities. All those authorities operating Noticing Systems intended to continue with these rather than move to a Permit Scheme, although it was recognised that a Permit Scheme would provide more control.
- 3.6 Since this time the majority of local authorities have adopted a Permit Scheme, and today the advantages of a Permit Scheme and anticipated disadvantages of continuing with noticing, is likely to encourage remaining local authorities operating Noticing Systems to switch to Permits Schemes. This includes Government policy which favours Permits Schemes, for instance by offering permit authorities the option to run lane rental schemes. Since the Select Committee review, the County Council has implemented a number of changes in response to reduced funding and inflationary driven increases in costs across all services, such that the operating model for highways and street works activity is fundamentally different now to the situation in 2011, and against this background, the benefits of a Permit Scheme now justify its adoption by the County Council.

4. Options

4.1 Department for Transport guidance on the assessment of Permit Schemes indicates that implementing a Permit Scheme may be anticipated to reduce the

number of works by 5% compared with a Noticing System. This reduction is achieved as a result of improved coordination made possible by the tighter controls on works promoters who require a permit to be issued before works may start. This reduction in the number of works will have a commensurate beneficial reduction in traffic congestion, pollution (from idling vehicles), and disruption to residents and businesses.

- 4.2 Two principal alternative options exist for Permit Schemes:
 - A. Permits for works that are considered to have a 'high impact' on traffic e.g. major works, or any works on traffic sensitive streets; and
 - B. Permits for all works, regardless of 'impact', but with a significantly reduced charge for 'low impact' works to reflect the lesser time needed to coordinate such works.¹

Under option A. above, works considered to have a 'low impact' on traffic are assessed and coordinated, but no enhanced coordination activities are undertaken and therefore no charge is made for the permit.

4.3 Guidance published by the Department for Transport advises that local authorities establishing a Permit Scheme should design schemes to target improvements to ensure more effective use of the strategic network. Option A. above, to permit only works that are considered to have a 'high impact' on traffic, best meets this objective.

5 The Proposal

- 5.1 The proposed Permit Scheme would apply only for works that are considered to have a high impact on traffic.
- 5.2 The scheme has been named the Hampshire County Permit Scheme (HCPS).
- 5.3 The proposed HCPS focusses on works and roads that will have the greatest impact on the travelling public, residents, and businesses in Hampshire. Permits will apply to all works, but the enhanced (charged) service will not apply to minor and immediate works on non traffic sensitive streets (mainly minor rural roads and residential streets). Minor works are those that are planned to take three days or fewer, and typically include water meter repairs, pothole repairs, and utility connections to residential properties. Immediate works are those needed to restore a customer that has lost a utility service or fix a problem causing a danger, such as a gas leak or a burst water main. Charges for works on such roads will not be made as their impact on traffic and residents is generally minimal. This is consistent with Department for Transport advice that schemes should target improvements to ensure more effective use of the strategic network.

¹ Low Impact – Usually lasting three days or fewer, eg pothole repairs or water meter installations on residential streets, minor patching or cable repairs on a low traffic volume rural road.

High Impact – Works of any duration on a high traffic volume road, or works planned to last more than 3 days on residential or minor roads, or any works needing a planned closure. Example: resurfacing or surface dressing of the A27, gas mains renewal in residential streets, closure of a minor rural road for the replacement of a telegraph pole.

- 5.4 Permits for all works on all other streets will be charged on a sliding scale depending on the nature of the works and the type of road directly affected. These charges reflect the amount of additional management and controls that will be undertaken to minimise disruption arising from the works. Discounted permit charges will be applied where statutory undertakers plan their works more effectively to further minimise disruption e.g.by working only at night or outside of peak traffic times. Again, this is consistent with Department for Transport advice that schemes should target fees and offer discounts to improve performance and reduce occupation of the network, especially on strategic routes.
- 5.5 The proposed HCPS will provide greater controls to more effectively and proactively manage and coordinate works on the highway network. The County Council's own works will also need to comply with the requirements of the scheme.

6 Finance

- 6.1 Permit schemes were introduced in the Traffic Management Act 2004 to enable Highway Authorities to increase resources managing works on the highway, thereby reducing traffic congestion and protecting the highway asset.
- 6.2 The costs for these additional resources relating to Statutory Undertaker works can be recovered from utility companies. The costs associated with a local authority's own work cannot be included in the charge applied to utility companies. A local authority must bear the cost of applying the same scrutiny for its own works as it imposes on others.
- 6.3 Utility companies will pay a fee for their permit to be assessed and processed. The fees recovered from utility companies will cover the costs of an enhanced service to better manage and coordinate their works, and the Regulations only permit charging the additional costs of the Permit Scheme. These costs are predominantly made up from the additional staff and management required to operate the Permit Scheme.
- 6.4 Atkins was commissioned to undertake Cost Analysis in line with Department for Transport guidance for local authorities developing permit schemes. The Benefit Cost Analysis used data on road works carried out in the last three years (2015-2017) in Hampshire to establish the average number and duration of works in Hampshire, together with Annual Average Daily Traffic flow (2016) on different categories of road using information from 396 count sites in the county. The Department for Transport software, QUADRO (Queues And Delays at Roadworks), was used to estimate the cost and benefits of a permit scheme over a twenty-five year appraisal period (2019-2043).
- 6.5 The total costs over the twenty-five year appraisal period for the all works (option B) is approximately £30 million, and £21million for high impact works only (option A). The total value of benefits over the twenty-five year appraisal period for the all works (option B) is £299million, and £289million for high impact works only (option A). The benefits result from the reduction in road works due to the implementation of the permit scheme. The majority of benefits relate to travel time savings and reductions in vehicle operating costs, but there are further predicted benefits in terms of a reduction in accidents and carbon emissions.

- 6.6 The higher costs associated with the all works option mean that the Benefit Cost Ratio is greater for the high impact works only option, 42.2 compared with 27.2. A Benefit Cost Ratio above 4 represents good value, and the Benefit Cost Ratios of both options demonstrates very high value for money.
- 6.7 Given the higher costs associated with the all works option and the lower Benefit Cost Ratio, the high impact works only permit scheme (option A), demonstrates best value for money.

7 Performance

7.1 Permit Schemes place a legal obligation on all statutory undertakers and other works promoters (including the County Council). Working without a valid permit and failing to comply with any conditions attached to that permit are enforceable and carry the option of prosecution or issuing a fixed penalty notice.

8 Consultation and Equalities

- 8.1 Local authorities developing new or varying existing Permit Schemes are required to consult. The consultation requirements are set out in Regulation 3 of the Traffic Management Permit Scheme (England) Regulations 2007.
- 8.2 The consultation will be undertaken on a draft version of the scheme and will include reasoning and cost / benefits of the scheme. The permit charges will also form part of the consultation.
- 8.3 Experience from other Authorities' consultations indicates that utility companies are likely to have concerns over any scheme that includes charges for works that are likely to cause minimal congestion. This would be negated by the HCPS not charging for such works. However, the level of charge will also be scrutinised by utility companies. The charges in the HCPS are broadly on a par with other Authorities so concerns over such should be minimised.
- 8.4 Utility companies may focus on the reasoning behind moving to a permit scheme, particularly as the County Council generally has a good working relationship with works promoters and is perceived to coordinate well. Although this is the case, the cost / benefit analysis still clearly demonstrates a significant benefit to introducing a scheme, so existing performance should not be considered relevant.
- 8.5 It is proposed to consult key stakeholders as required under the Regulations, and to amend the proposed scheme as appropriate to reflect the views of consultees and to ensure that the scheme provides appropriate value to the County Council and to works promoters in general. Key stakeholders include:
 - Secretary of State for Transport;
 - All utility companies and other statutory organisations carrying out work in Hampshire;
 - District, borough, and other local authorities in Hampshire; and
 - Emergency services.

8.6 An equalities impact assessment has been carried out on the consultation. A separate equalities impact assessment would be undertake for the Scheme's introduction.

9 Other Key Issues

- 9.1 Central Government is encouraging Highway Authorities to move to a permit scheme. Legislation and changes in industry processes are now geared towards permit schemes rather than notice regimes.
- 9.2 The Government has extended powers for lane rental schemes to Highway Authorities, but a prerequisite of operating a lane rental scheme is having a permit scheme in place first. The County Council considers a lane rental scheme could provide additional effective controls for works on the most highly sensitive parts of the strategic network. Without a proven permit scheme in place the County Council cannot operate a lane rental scheme.
- 9.3 The Department for Transport is developing the Street Manager Project. This project will ultimately replace all local IT systems that manage notices and permits. It is anticipated that the project will be rolled out in mid 2019 with Authorities opting in as their existing IT contracts expire. Although capable of handling notices, the Street Manager project is predominantly geared towards permit schemes.
- 9.4 Prior to the deregulation of permit schemes, the Department for Transport would not authorise schemes that included charges for low impact works. Despite Department for Transport approval for permit schemes no longer being required, Department for Transport advice still encourages schemes to focus on high impact works. General consensus in the industry also suggests that future changes to permit scheme charges will also concentrate on works with the highest impact. Should the HCPS include charges for low impact works there is a concern that it would be out of step with National guidance and future developments.

10 Future direction

- 10.1 Subject to consultation responses received, further reports may be required to amend the detail of the Permit Scheme and advise the Executive Member for Environment and Transport of changes to the associated costs and any implications for the authority.
- 10.2 An Executive Member decision to implement the Permit Scheme will in any event be required in order to bring into force the associated legal order.

CORPORATE OR LEGAL INFORMATION:

Links to the Strategic Plan

Hampshire maintains strong and sustainable economic growth and prosperity:	yes
People in Hampshire live safe, healthy and independent lives:	yes
People in Hampshire enjoy a rich and diverse environment:	yes
People in Hampshire enjoy being part of strong, inclusive communities:	yes

Other Significant Links

Links to previous Member decisions:				
<u>Title</u>	<u>Date</u>			
Coordination and Regulation of All Works on Hampshire County Council's Highways' Scrutiny Review http://hantsweb-staging.hants.gov.uk/councilmeetings/advsearchmeetings/meetingsitemsummary.htm?sta=&pref=Y&item_ID=2903&tab=1&co=&confidential=	12 th May 2011			
Direct links to specific legislation or Government Directives				
<u>Title</u>	<u>Date</u>			
Traffic Management Act	2004			
Traffic Management Permit Scheme (England) Regulation.	2007			
Deregulation Act.	2015			

Section 100 D - Local Government Act 1972 - background documents

The following documents discuss facts or matters on which this report, or an important part of it, is based and have been relied upon to a material extent in the preparation of this report. (NB: the list excludes published works and any documents which disclose exempt or confidential information as defined in the Act.)

Document Statutory Guidance for Highway Authority Permit Schemes (October 2015)	Location Department for Transport publication
DfT Advice Note "For local authorities developing new or varying existing permit schemes" (June 2016)	Department for Transport publication
Atkins. Technical note (QUADRO analysis	Hampshire County Council

of Hampshire roadworks data)

IMPACT ASSESSMENTS:

1. Equality Duty

- 1.1 The County Council has a duty under Section 149 of the Equality Act 2010 ('the Act') to have due regard in the exercise of its functions to the need to:
 - Eliminate discrimination, harassment and victimisation and any other conduct prohibited under the Act;
 - Advance equality of opportunity between persons who share a relevant protected characteristic (age, disability, gender reassignment, pregnancy and maternity, race, religion or belief, gender and sexual orientation) and those who do not share it:
 - Foster good relations between persons who share a relevant protected characteristic and persons who do not share it.

Due regard in this context involves having due regard in particular to:

- a) The need to remove or minimise disadvantages suffered by persons sharing a relevant characteristic connected to that characteristic;
- b) Take steps to meet the needs of persons sharing a relevant protected characteristic different from the needs of persons who do not share it;
- c) Encourage persons sharing a relevant protected characteristic to participate in public life or in any other activity which participation by such persons is disproportionally low.

1.2 Equalities Impact Assessment:

It is considered that the proposal will have a neutral impact on groups with protected characteristics. Measures provided in response to specific needs e.g. disabled parking bays, will continue to be provided where appropriate.

The impact will be assessed again at the point a decision is taken to implement the proposed scheme following the consultation, but for the time being the decision to consult is not anticipated to have any impact on groups with protected characteristics.

2 Impact on Crime and Disorder:

2.1 Uncoordinated or poorly managed road works can cause disputes. An effective Permit Scheme will help reduce conflict.

3 Climate Change:

a) How does what is being proposed impact on our carbon footprint / energy consumption?

The proposal will have a beneficial impact on climate change by the more effective management or road works that will have a commensurate beneficial reduction of traffic congestion and pollution (from idling vehicles).

- b) How does what is being proposed consider the need to adapt to climate change, and be resilient to its longer term impacts?
 - It is considered that the proposal will have no impact on the need to adapt to climate change and be resilient to its longer term impacts.

HAMPSHIRE COUNTY COUNCIL

Report

Committee:	Economy, Transport and Environment Select Committee	
Date:	5 June 2018	
Title: Work Programme		
Report From:	Director of Transformation & Governance – Corporate Services	

Contact name: Marie Mannveille, Scrutiny Officer

Tel: 01962 845018 Email: marie.mannveille@hants.gov.uk

1. Summary

1.1. The purpose of this item is to provide the work programme of future topics to be considered by this Select Committee.

2. Recommendation

That the Economy, Transport and Environment Select Committee approve the attached work programme.

CORPORATE OR LEGAL INFORMATION:

Links to the Strategic Plan

Hampshire maintains strong and sustainable economic	yes
growth and prosperity:	
People in Hampshire live safe, healthy and independent	yes
lives:	
People in Hampshire enjoy a rich and diverse	no
environment:	
People in Hampshire enjoy being part of strong,	no
inclusive communities:	

Section 100 D - Local Government Act 1972 - background documents

The following documents discuss facts or matters on which this report, or an important part of it, is based and have been relied upon to a material extent in the preparation of this report. (NB: the list excludes published works and any documents which disclose exempt or confidential information as defined in the Act.)

<u>Document</u>	Location	
None		

IMPACT ASSESSMENTS:

1. Equality Duty

- 1.1. The County Council has a duty under Section 149 of the Equality Act 2010 ('the Act') to have due regard in the exercise of its functions to the need to:
 - Eliminate discrimination, harassment and victimisation and any other conduct prohibited under the Act;
 - Advance equality of opportunity between persons who share a relevant protected characteristic (age, disability, gender reassignment, pregnancy and maternity, race, religion or belief, gender and sexual orientation) and those who do not share it:
 - Foster good relations between persons who share a relevant protected characteristic and persons who do not share it.

Due regard in this context involves having due regard in particular to:

- a) The need to remove or minimise disadvantages suffered by persons sharing a relevant characteristic connected to that characteristic;
- b) Take steps to meet the needs of persons sharing a relevant protected characteristic different from the needs of persons who do not share it;
- c) Encourage persons sharing a relevant protected characteristic to participate in public life or in any other activity which participation by such persons is disproportionally low.

1.2. Equalities Impact Assessment:

1.3. This is a forward plan of topics under consideration by the Select Committee, therefore this section is not applicable to this report. The Committee will request appropriate impact assessments to be undertaken should this be relevant for any topic that the Committee is reviewing.

2. Impact on Crime and Disorder:

2.1. This is a forward plan of topics under consideration by the Select Committee, therefore this section is not applicable to this report. The Committee will request appropriate impact assessments to be undertaken should this be relevant for any topic that the Committee is reviewing.

3. Climate Change:

- a) How does what is being proposed impact on our carbon footprint / energy consumption?
- b) How does what is being proposed consider the need to adapt to climate change, and be resilient to its longer term impacts?

This is a forward plan of topics under consideration by the Select Committee, therefore this section is not applicable to this report. The Committee will consider climate change when approaching topics that impact upon our carbon footprint / energy consumption.

WORK PROGRAMME - ECONOMY, TRANSPORT AND ENVIRONMENT SELECT COMMITTEE

	Topic	Issue	Reason for inclusion	Status and Outcomes	5 June 2018	25 September 2018	15 January 2019	23 April 2019
	Overview/Pre-Scrutiny - To maintain an overview of the Environment and Transportation in Hampshire agenda, and to consider proposed scrutiny topics for inclusion in the work programme.							
Dags 61	Pre-scrutiny	ETE Dept Capital and Revenue budgets	Pre scrutiny of department budget prior to Executive Member sign-off	Select Committee's pre-scrutinise the budget proposals annually in January.			✓	
	Overview	Air Pollution/Air Quality	Request Cllr Kyrle June 2017	Item received at November 2017 meeting. Update in 6 months requested. Specific item heard April 2018, further update on wider issues tbc				
	Pre-Scrutiny	20mph speed limits	Requested by Cllr Tod June 2017.	To consider the outcomes of a review of pilot 20mph schemes, prior to a decision by the Executive Member. Timing expected to be summer 2018 due to timing of consultation with residents (Cllr Tod request to include air quality impact of Winchester scheme)	√			

Page 64

	_	U
	2	U
(2	5
	(D
	C	מ
	Č	ת

	Topic	Issue	Reason for inclusion	Status and Outcomes	5 June 2018	25 September 2018	15 January 2019	23 April 2019	
(Overview	Managing a Declining Highway Asset	Requested by Cllr Hughes June 2017	To receive an overview of the position via a workshop scheduled for 15 December 2017.					
	Overview	Government 25 Year Environment Plan	Sets policy direction for protection of the environment	Item on the Plan received April 2018. Further detail on particular aspects may be considered in future. Annual update on progress against the Plan requested.				√ ?	
	Scrutiny - to scrutinise, in-depth, priority areas agreed by the Committee, and supported by Policy and Resources Select Committee								
	Task and Finish Group	Road Safety	Referred from Policy and Resources Select Committee June 2017 due to performance against measure of deaths and serious injuries on Hampshire roads in 2016/17.	Terms of reference and membership of task and finish group agreed September 2017. First meeting due early Nov 2017. To report back to full committee in 2018. Recommendations agreed at April 2018 meeting. Monitoring tbc.					

strategy agreed in March 2017

Suggestions to be added when timely:

Review of Walking and Cycling Strategies brought in in 2016 (request by Cllr Tod June 2017)

Bennison June 2017

- Impact of Brexit on the Hampshire Economy (request by Cllr Kyrle June 2017)
- Transformation to 2019 Savings proposals for ETE Department